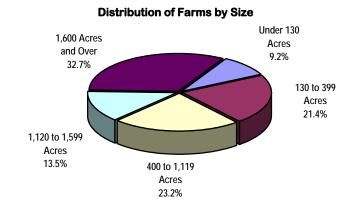
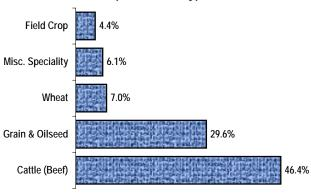
2001 Agriculture Profile - 1. Farms and the Land

	Wainwright	Alberta
Total Population	4,231	2,974,807
Urban Population	4,231	2,405,160
Rural Population	4,231	2,403,100 569,647
Rural as % of Total Population	4,231	509,047 19
	100	17
Number of Farms (1)	599	53,652
Average Farm Size (acres)	1,597	970
Average Der Departing Form	n	ollars
Average Per Reporting Farm		
Net Farm Operating Income (2)	39,945	23,764
Farm Capital Farm Operating Expenses	1,239,301	<u>1,029,903</u> 166,043
Gross Farm Receipts	183,027 216,242	184,885
Area in Crops (acres)	904	522
Seeded Area of Wheat (acres)	904 505	439
Number of Beef Cows (head)	104	74
Number of Pigs (head)		74
Number of Pigs (neau)	2,622	757
Farm Operating Arrangements (3)	# Farms	% Distr.
Sole Proprietorship	317	52.9
Partnership	178	29.7
With Written Agreement	22	3.7
Without Written Agreement	156	26.0
Corporation	100	16.7
Family	93	15.5
Non-Family	7	1.2
Other*	4	0.7
Total Farms	599	100.0
Farms by Total Farm Area	# Farms	% Distr.
Under 10 Acres	8	1.3
10 to 129 Acres	47	7.8
130 to 239 Acres	68	11.4
240 to 399 Acres	60	10.0
400 to 559 Acres	30	5.0
560 to 759 Acres	44	7.3
760 to 1,119 Acres	65	10.9
1,120 Acres and Over	277	46.2
1,120 to 1,599 Acres	81	13.5
1,600 to 2,239 Acres	77	12.9
2,240 to 2,879 Acres	37	6.2
2,880 to 3,519 Acres	29	4.8
3,520 Acres and Over	53	8.8
Total Farms	599	100.0
Farms by Type (4)	# Farms	% Distr.
Dairy	7	1.2
Cattle (Beef)	273	46.4
Нод	8	1.4
Poultry and Egg	0	0.0
Wheat	41	7.0
Grain and Oilseed (Except Wheat)	174	29.6
Field Crop (Except Grain and Oilseed)	26	4.4
Fruit	1	0.2
Vegetable	0	0.0
Miscellaneous Speciality	36	6.1
Livestock Combination	13	2.2
Other Combination	9	1.5
Total Farms Classified	588	100.0

Land Tenure (5)	# Farms	Acres	% Acres
Total Area Owned	571 [*]	568,009	59.4
rotarrioù o mioù	071		0,111
Total Area Rented/Leased/Crop Shared	334	388,682	40.6
Rented/Leased from Government	101	157,357	16.4
Rented/Leased from Others	259	175,821	18.4
Crop Shared from Others	74	55,504	5.8
Total Area of Farms	599	956,691	100.0
Farms by Use of Land	# Farms	Acres	% Acres
Total Land in Crops	535	483,903	50.6
Summerfallow	200	40,786	4.3
Total Pasture Land		387,069	40.5
Tame or Seeded Pasture	290	106,806	11.2
Natural Land for Pasture	401	280,263	29.3
All Other Land (6)	413	44,933	4.7
Total Area of Farms	599	956,691	100.0
Paid Agricultural Labour (7)	# Farms	# Weeks	% Weeks
Year Round	144	11,020	75.6
Seasonal or Temporary	189	3,553	24.4
Total Paid Labour	289	14,573	100.0
Use of Personal Computers for Farm N	lanaqomont		
•	anayement		239
Number of Farms Reporting Use			
% of Total Farms			39.9



Top Five Farm Types



Regional values do not include municipalities where confidentiality applies. x - Confidential "# Farms" refers to number of farms reporting "% Distr." refers to % of total ...not available *Institutions, Community Pastures, etc.

Source: Statistics Canada, 2001 Census of Agriculture

Refer to Census definitions and notes for more information

Prepared by: Statistics and Data Development Unit, Alberta Agriculture, Food and Rural Development

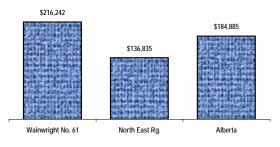
2001 Agriculture Profile - 2. Financial Characteristics

		Wainwright	Alberta
Number of Farms		599	53,652
Average Per Reporting Farm			llars
Net Farm Operating Income (2)		39,945	23,764
Farm Capital		1,239,301	1,029,903
Farm Operating Expenses		183,027	166,043
Farm Interest Expenses		19,008	14,319
Gross Farm Receipts		216,242	184,885
Form Conital	# Forme	¢ '000	% Dictr
Farm Capital	# Farms 599	\$ '000 120 E44	% Distr.
Machinery and Equipment (8)		139,544	18.8
Livestock and Poultry	452	107,361	14.5
Land and Buildings (9)	599	495,437	66.7
Owned	578	351,642	47.4
Rented or Leased from Others	336	143,795	19.4
Total Farm Capital	599	742,341	100.0
Farms Classified by Farm Capital		# Farms	% Distr.
Under \$50,000		4	0.7
\$50,000 - \$99,999		17	2.8
\$100,000 - \$199,999		74	12.4
\$200,000 - \$349,999		63	10.5
\$350,000 - \$499,999		50	8.3
\$500,000 - \$999.999		165	27.5
\$1,000,000 - \$1,499,999		81	13.5
\$1,500,000 and Over		145	24.2
Total Farms		599	100.0
Farm Operating Expenses (10)	# Farms	\$ '000	% Distr.
	# Farms 427		
Farm Interest Expenses Custom and Contract Work	389	8,116	7.4
Rent/Leasing of Land and Buildings	275	3,903 3,412	3.0
Rent/Leasing of Mach./Equip./Vehicles	126	3,412 1,361	
Wages and Salaries	289	6,208	<u> </u>
Paid to Family Members		4,032	
Paid to all Other Persons	222 133		3.7
	579	2,176	2.0
All Fuel Expenses		6,450 6 E02	
Repair/Maint. to Mach./Equip./Vehicles Fertilizer and Lime Purchases	563	6,502	5.9
Herbicides/Insecticides/Fungicides	425 376	11,778 7,063	10.7 6.4
•	367	2,835	
Seed/Seedling Purchases Livestock and Poultry Purchases	307	2,835	2.6
•		27,300 1,706	25.0 1.6
Veterinary Services, Drugs, etc. Feed and Supplement Purchases	423		
	404	9,259	8.4
Electricity/Telephone/Telecom.	562	2,020	1.8
Repair/Maint. to Farm Bldgs./Fences	502 561	1,986 9,668	1.8 8.8
All Other Expenses	561	9,668	
Total Operating Expenses	599	109,633	100.0

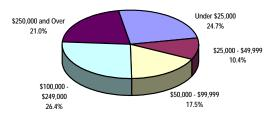
Owned and Leased Machinery	Total	Owned Number	Leased
Tractors	1,868	1,839	29
Farm Trucks	1,894	1,862	32
Pick-ups and Cargo Vans	1,159	1,136	23
Other Farm Trucks	734	726	9
Cars/Passenger Vehicles	342	337	5
Combines	427	416	11
Swathers/Mower Conditioners	633	624	9
Balers	351	347	4
Forage Harvesters	63	Х	Х
Tillage/Cult./Seed./Plant. Equip.	1,173	1,162	12
		\$ '000	% Alta.
Total Gross Farm Receipts (11)		129,529	1.3
Farms by Gross Farm Receipts		# Farms	% Distr.
Under \$25,000		148	24.7

Total Gross Farm Receipts (11)	129,529	1.3
Farms by Gross Farm Receipts	# Farms	% Distr.
Under \$25,000	148	24.7
Under \$10,000	65	10.9
\$10,000 - \$24,999	83	13.9
\$25,000 - \$49,999	62	10.4
\$50,000 - \$99,999	105	17.5
\$100,000 and Over	284	47.4
\$100,000 - \$249,999	158	26.4
\$250,000 - \$499,999	85	14.2
\$500,000 and Over	41	6.8
Total Farms	599	100.0

Average Gross Receipts Per Farm



Distribution of Farms by Class of Gross Farm Receipts



 Regional values do not include municipalities where confidentiality applies.
 x - Confidential
 "# Far

 "% Distr." refers to % of total
 "% Alta." refers to the municipality as a % of Alberta
 "# Far

Source: Statistics Canada, 2001 Census of Agriculture

"# Farms" refers to number of farms reporting

Refer to Census definitions and notes for more information

Prepared by: Statistics and Data Development Unit, Alberta Agriculture, Food and Rural Development

2001 Agriculture Profile - 3. Crops and Land Management

Grains* # Farms Acres % Alta. Total Wheat 291 146,946 2.1 Spring Wheat (Excl. Durum) (12) 289 143,654 2.5 Durum Wheat (13) 5 x x Oats 211 44,663 3.3 Barley 257 91,540 1.9 Mixed Grains 62 16,189 4.0 Corn for Grain 0 0 0.0 Buckwheat 0 0 0.0 Total Rye 25 6,863 5.9 Fall Rye (13) 19 1,800 2.0 Spring Rye 6 5,063 18.3 Obleseds* # Farms Accres % Alta. Canola 232 86,926 3.3 Flaxseed 9 2,032 5.1 Soybeans 0 0 0.0 Sunflowers 0 0 0.0 Otther Field Crops*(14) # Farms Accres % Alta. <				
Spring Wheat (Excl. Durum) (12) 289 143,654 2.5 Durum Wheat 12 x x Winter Wheat (13) 5 x x Oats 211 44,663 3.3 Barley 257 91,540 1.9 Mixed Grains 62 16,189 4.0 Corn for Grain 0 0 0.0 Buckwheat 0 0 0.0 Spring Rye 25 6,863 5.9 Fall Rye (13) 19 1,800 2.0 Spring Rye 6 5,063 18.3 Oilseeds* # Farms Acres % Alta. Canola 232 86,926 3.3 Flaxseed 9 2,032 5.1 Sobeans 0 0 0.0 Mustard Seed 0 0 0.0 Sunflowers 0 0 0.0 Sunflowers 0 0 0.0 Total Dry Field Beans	Grains*	# Farms	Acres	% Alta.
Spring Wheat (Excl. Durum) (12) 289 143,654 2.5 Durum Wheat 12 x x Winter Wheat (13) 5 x x Oats 211 44,663 3.3 Barley 257 91,540 1.9 Mixed Grains 62 16,189 4.0 Corn for Grain 0 0 0.0 Buckwheat 0 0 0.0 Spring Rye 25 6,863 5.9 Fall Rye (13) 19 1,800 2.0 Spring Rye 6 5,063 18.3 Oilseeds* # Farms Acres % Alta. Canola 232 86,926 3.3 Flaxseed 9 2,032 5.1 Sobeans 0 0 0.0 Mustard Seed 0 0 0.0 Sunflowers 0 0 0.0 Sunflowers 0 0 0.0 Total Dry Field Beans	Total Wheat	291	146.946	2.1
Durum Wheat 12 x x Winter Wheat (13) 5 x x Oats 211 44,663 3.3 Barley 257 91,540 1.9 Mixed Grains 62 16,189 4.0 Corn for Grain 0 0 0.0 Buckwheat 0 0 0.0 Total Rye 25 6,863 5.9 Fall Rye (13) 19 1,800 2.0 Spring Rye 6 5,063 18.3 Oilseeds* # Farms Acres % Alta. Canola 232 86,926 3.3 Flaxseed 9 2,032 5.1 Soybeans 0 0 0.0 Mustard Seed 0 0 0.0 Sufflower 0 0 0.0 Sufflower 0 0 0.0 Dry Field Peas 1 x x Dry Field Peas 1 x				
Oats 211 44,663 3.3 Barley 257 91,540 1.9 Mixed Grains 62 16,189 4.0 Corn for Grain 0 0 0.0 Buckwheat 0 0 0.0 Total Rye 25 6,863 5.9 Fall Rye (13) 19 1,800 2.0 Spring Rye 6 5,063 18.3 Canola 232 86,926 3.3 Flaxseed 9 2,032 5.1 Soybeans 0 0 0.0 Mustard Seed 0 0 0.0 Sunflowers 0 0 0.0 Sotheas 1 x x Dry Field Peas 70 17,080 2.8 Lentils 0 0 0.0 Total Dry Field Beans 1 x x Other Dry Beans 0 0 0.0 Canary Seed 0 0				
Oats 211 44,663 3.3 Barley 257 91,540 1.9 Mixed Grains 62 16,189 4.0 Corn for Grain 0 0 0.0 Buckwheat 0 0 0.0 Total Rye 25 6,863 5.9 Fall Rye (13) 19 1,800 2.0 Spring Rye 6 5,063 18.3 Canola 232 86,926 3.3 Flaxseed 9 2,032 5.1 Soybeans 0 0 0.0 Mustard Seed 0 0 0.0 Sunflowers 0 0 0.0 Sotheas 1 x x Dry Field Peas 70 17,080 2.8 Lentils 0 0 0.0 Total Dry Field Beans 1 x x Other Dry Beans 0 0 0.0 Canary Seed 0 0	Winter Wheat (13)	5	х	х
Barley 257 91,540 1.9 Mixed Grains 62 16,189 4.0 Corn for Grain 0 0 0.0 Buckwheat 0 0 0.0 Total Rye 25 6,863 5.9 Fall Rye (13) 19 1,800 2.0 Spring Rye 6 5,063 18.3 Oilseeds* # Farms Acres % Alta. Canola 232 86,926 3.3 Flaxseed 9 2.032 5.1 Soybeans 0 0 0.0 Mustard Seed 0 0 0.0 Sunflowers 0 0 0.0 Sunflowers 0 0 0.0 Other Field Crops* (14) # Farms Acres % Alta. Potatoes 2 x x x Dry Field Beans 1 x x Dry Dry White Beans 0 0 0.0				
Mixed Grains 62 16,189 4.0 Corn for Grain 0 0 0.0 Buckwheat 0 0 0.0 Total Rye 25 6,863 5.9 Fall Rye (13) 19 1,800 2.0 Spring Rye 6 5,063 18.3 Oilseeds* # Farms Acres % Alta. Canola 232 86,926 3.3 Flaxseed 9 2,032 5.1 Soybeans 0 0 0.0 Mustard Seed 0 0 0.0 Sunflowers 0 0 0.0 Sunflowers 2 x x Potatoes 2 x x Dry Field Peas 70 17,080 2.8 Lentils 0 0 0.0 0.0 Cher Dry Beans 0 0 0.0 0.0 Cher Dry Beans 0 0 0.0 0.0 <	Barley			
Corn for Grain 0 0 0.0 Buckwheat 0 0 0.0 Total Rye 25 6,863 5.9 Fall Rye (13) 19 1.800 2.0 Spring Rye 6 5,063 18.3 Oilseeds* # Farms Acres % Alta. Canola 232 86,926 3.3 Flaxseed 9 2,032 5.1 Soybeans 0 0 0.0 Mustard Seed 0 0 0.0 Sunflowers 0 0 0.0 Safflower 0 0 0.0 Safflower 0 0 0.0 Dry Field Peas 70 17,080 2.8 Lentils 0 0 0.0 Dry Field Beans 1 x x Dry White Beans 0 0 0.0 Cher Dry Beans 0 0 0.0 Tritcicle 5 1,351		62		
Buckwheat 0 0 0.0 Total Rye 25 6,863 5.9 Fall Rye (13) 19 1,800 2.0 Spring Rye 6 5,063 18.3 Oilseeds* # Farms Acres % Alta. Canola 232 86,926 3.3 Flaxseed 9 2,032 5.1 Soybeans 0 0 0.0 Mustard Seed 0 0 0.0 Suflowers 0 0 0.0 Safflower 0 0 0.0 Other Field Crops* (14) # Farms Acres % Alta. Potatoes 2 x x Dry Field Peas 70 17,080 2.8 Lentils 0 0.0 0.0 Canary Seed 0 0 0.0 Canary Seed 0 0 0.0 Total Dry Beans 0 0 0.0 Totage Seed for Seed 3	Corn for Grain		-	0.0
Total Rye 25 $6,863$ 5.9 Fall Rye (13) 19 $1,800$ 2.0 Spring Rye 6 $5,063$ 18.3 Oilseeds* # Farms Acres % Alta. Canola 232 $86,926$ 3.3 Flaxseed 9 $2,032$ 5.1 Soybeans 0 0 0.0 Mustard Seed 0 0 0.0 Sunflowers 0 0 0.0 Sunflowers 0 0 0.0 Dy Field Peas 70 $17,080$ 2.8 Lentils 0 0.00 0.0 Total Dry Field Beans 1 x x Dry Field Beans 1 x x Other Dry Beans 0 0.00 0.00 Canary Seed 0 0 0.0 0.0 Sugar Beets 0 0 0.0 0.0 Total Dry Field Crops 1 x x All Other Field Crops 1 x x </td <td></td> <td>0</td> <td>0</td> <td>0.0</td>		0	0	0.0
Fall Rye (13) 19 1,800 2.0 Spring Rye 6 5,063 18.3 Oilseeds* # Farms Acres % Alta. Canola 232 86,926 3.3 Flaxseed 9 2,032 5.1 Soybeans 0 0 0.0 Mustard Seed 0 0 0.0 Sunflowers 0 0 0.0 Soybeans 0 0 0.0 Safflower 0 0 0.0 Other Field Crops* (14) # Farms Acres % Alta. Potatoes 2 x x Dry Field Peas 0 0 0.0 Ital Dry Field Beans 1 x x Dry White Beans 0 0 0.0 Cher Dry Beans 0 0 0.0 Chrick Peas 1 x x All Other Field Crops 1 x x All Other Field Crops 1 x x All Other Field Crops 1 x	Total Rye		6,863	5.9
Spring Rye65.06318.3Oilseeds*# FarmsAcres% Alta.Canola23286,9263.3Flaxseed92.0325.1Soybeans000.0Mustard Seed000.0Sunflowers000.0Safflower000.0Sotheans7017.0802.8Lentils000.0Total Dry Field Peas1xxDry Field Beans1xxDry White Beans000.0Cher Dry Beans000.0Canary Seed000.0Sugar Beets000.0Trotal Crops* (14)# FarmsAcresAll Other Field Crops*1xxAll Other Field Crops1xxAll Other Field Crops1.3512.0Forage Seed for Seed3xxAll Other Field Crops1.32.4,038All Other Field Crops1.32.4,038All Other Field Crops1.32.4,038Corn for Silage2xxAlfalfa and Alfalfa Mixtures2.2944,574All Other Tame Hay/Fodder Crops1.22.4,038All Other Tame Hay/Fodder Crops1.2xCucumbers1xxGreen or Wax Beans1xxCarols1xxCauiflower1 <td>Fall Rye (13)</td> <td>19</td> <td></td> <td>2.0</td>	Fall Rye (13)	19		2.0
Canola23286,9263.3Flaxseed92,0325.1Soybeans000.0Mustard Seed000.0Sunflowers000.0Safflower000.0Solveans2xxPotatoes2xxDry Field Peas7017,0802.8Lentils000.0Total Dry Field Beans1xxDry White Beans000.0Canary Seed000.0Sugar Beets000.0Canary Seed000.0Total Crops* (14)# FarmsAcres% Alta.Corn for Silage2xxAll Other Field Crops*1xxAll Other Field Crops1.3512.0Forage Seed for Seed3xxAll Other Field Crops*1xxAll Other Field Crops1.324,0381.1Sweet Corn1xxGreen or Wax Beans1xxGreen Peas1xxGreen Peas1xxCautiflower1xxCautors1xxBeets1xxBeets1xxCautors1xxShallots, Green or Seed Onions1xxSquash, Pumpkins and	Spring Rye	6		18.3
Canola23286,9263.3Flaxseed92,0325.1Soybeans000.0Mustard Seed000.0Sunflowers000.0Safflower000.0Solveans2xxPotatoes2xxDry Field Peas7017,0802.8Lentils000.0Total Dry Field Beans1xxDry White Beans000.0Canary Seed000.0Sugar Beets000.0Canary Seed000.0Total Crops* (14)# FarmsAcres% Alta.Corn for Silage2xxAll Other Field Crops*1xxAll Other Field Crops1.3512.0Forage Seed for Seed3xxAll Other Field Crops*1xxAll Other Field Crops1.324,0381.1Sweet Corn1xxGreen or Wax Beans1xxGreen Peas1xxGreen Peas1xxCautiflower1xxCautors1xxBeets1xxBeets1xxCautors1xxShallots, Green or Seed Onions1xxSquash, Pumpkins and				
Flaxseed92,0325.1Soybeans000.0Mustard Seed000.0Sunflowers000.0Safflower000.0Other Field Crops* (14)# FarmsAcres% Alta.Potatoes2xxDry Field Peas7017,0802.8Lentils000.0Total Dry Field Beans1xxDry White Beans000.0Cher Dry Beans000.0Chary Seed000.0Sugar Beets000.0Sugar Beets000.0Triticale51,3512.0Forage Seed for Seed3xxAll Other Field Crops*1xxAll Other Field Crops1xxAll Other Field Crops1xxAll Other Field Crops12324,0381.1Sweet Corn1xxTomatoes1xxGreen or Wax Beans1xxCacrofs1xxBroccoli1xxBeets1xxBeets1xxBeets1xxDry Onions1xxShallots, Green or Seed Onions1xxSquash, Pumpkins and Zuchini1xx <td>Oilseeds*</td> <td># Farms</td> <td>Acres</td> <td>% Alta.</td>	Oilseeds*	# Farms	Acres	% Alta.
Soybeans0000.0Mustard Seed000.0Sunflowers000.0Safflower000.0Safflower000.0Other Field Crops* (14)# FarmsAcres% Alta.Potatoes2xxDry Field Peas7017,0802.8Lentils000.0Total Dry Field Beans1xxDry White Beans000.0Chier Dry Beans000.0Carary Seed000.0Sugar Beets000.0Triticale51,3512.0Forage Seed for Seed3xxAll Other Field Crops*1xxAll Other Field Crops1xxAlfalfa and Alfalfa Mixtures22944,5741.1All Other Tame Hay/Fodder Crops12324,0381.1Sweet Corn1xxTomatoes1xxCucumbers1xxGreen or Wax Beans1xxCarrots1xxRedishes1xxRadishes1xxRadishes1xxShallots, Green or Seed Onions1xxSquash, Pumpkins and Zuchini1xx	Canola	232	86,926	3.3
Mustard Seed000.0Sunflowers000.0Safflower000.0Other Field Crops* (14)# FarmsAcres% Alta.Potatoes2xxxDry Field Peas7017,0802.8Lentils000.0Total Dry Field Beans1xxDry White Beans000.0Chick Peas1xxOther Dry Beans000.0Carary Seed000.0Sugar Beets000.0Triticale51,3512.0Forage Seed for Seed3xxAll Other Field Crops*1xxHay and Fodder Crops* (14)# FarmsAcres% Alta.Corn for Silage2xxAlfalfa and Alfalfa Mixtures22944,5741.1All Other Tame Hay/Fodder Crops12324,0381.1Sweet Corn1xxTomatoes1xxCucumbers1xxGreen or Wax Beans1xxCarots1xxRedsags and Turnips1xxDry Onions1xxDry Onions1xxShallots, Green or Seed Onions1xxSquash, Pumpkins and Zuchini1xx			2,032	5.1
Sunflowers000.0Safflower000.0Other Field Crops* (14)# FarmsAcres% Alta.Potatoes2xxDry Field Peas7017,0802.8Lentils000.0Total Dry Field Beans1xxDry White Beans000.0Chick Peas1xxOther Dry Beans000.0Canary Seed000.0Sugar Beets000.0Triticale51,3512.0Forage Seed for Seed3xxAll Other Field Crops1xxHay and Fodder Crops* (14)# FarmsAcres% Alta.Corn for Silage2xxAlfalfa and Alfalfa Mixtures22944,5741.1All Other Tame Hay/Fodder Crops12324,0381.1Sweet Corn1xxTomatoes1xxCucumbers1xxGreen or Wax Beans1xxCarotis1xxRobage1xxCarotis1xxDry Onions1xxDry Onions1xxShallots, Green or Seed Onions1xxSquash, Pumpkins and Zuchini1xx	Soybeans	0	0	0.0
Safflower000.0Other Field Crops* (14)# FarmsAcres% Alta.Potatoes2xxDry Field Peas7017,0802.8Lentils000.0Total Dry Field Beans1xxDry White Beans000.0Chick Peas1xxOther Dry Beans000.0Canary Seed000.0Sugar Beets000.0Triticale51,3512.0Forage Seed for Seed3xxAll Other Field Crops1xxAll Other Field Crops1xxAll Other Field Crops12324,0381.1Selected Vegetables Grown for Sale (15)# FarmsAcres% Alta.Sweet Corn1xxxGreen or Wax Beans1xxxCauliflower1xxxGreen or Wax Beans1xxxCarots1xxxRedishes1xxxRedishes1xxxDry Onions1xxxLeutuces1xxxShallots, Green or Seed Onions1xxSupport1xxxShallots, Green or Seed Onions1xxDry Onions1x<		0	0	0.0
Other Field Crops* (14)# FarmsAcres% Alta.Potatoes2xxDry Field Peas7017,0802.8Lentils000.0Total Dry Field Beans1xxDry White Beans000.0Chick Peas1xxOther Dry Beans000.0Carary Seed000.0Sugar Beets000.0Triticale51,3512.0Forage Seed for Seed3xxAll Other Field Crops1xxHay and Fodder Crops* (14)# FarmsAcres% Alta.Corn for Silage2xxAlfalfa and Alfalfa Mixtures22944,5741.1All Other Tame Hay/Fodder Crops12324,0381.1Selected Vegetables Grown for Sale (15)# FarmsAcres% Alta.Sweet Corn1xxCucumbers1xxGreen or Wax Beans1xxCarlots1xxRodege1xxDry Onions1xxDry Onions1xxDry Onions1xxDry Onions1xxShallots, Green or Seed Onions1xxDry Onions1xxShallots, Green or Seed OnionsxxSupa	Sunflowers	0	0	0.0
Potatoes2xxDry Field Peas7017,0802.8Lentils000.0Total Dry Field Beans1xxDry White Beans000.0Chick Peas1xxOther Dry Beans000.0Canary Seed000.0Sugar Beets000.0Triticale51,3512.0Forage Seed for Seed3xxAll Other Field Crops1xxHay and Fodder Crops* (14)# FarmsAcres% Alta.Corn for Silage2xxAlfalfa and Alfalfa Mixtures22944,5741.1All Other Tame Hay/Fodder Crops12324,0381.1Selected Vegetables Grown for Sale (15)# FarmsAcres% Alta.Sweet Corn1xx1xxxGreen or Wax Beans1xxCauliflower1xx1xxxBeets1xxBeets1xxDry Onions1xxDry Onions1xxLettuces1xx	Safflower	0	0	0.0
Potatoes2xxDry Field Peas7017,0802.8Lentils000.0Total Dry Field Beans1xxDry White Beans000.0Chick Peas1xxOther Dry Beans000.0Canary Seed000.0Sugar Beets000.0Triticale51,3512.0Forage Seed for Seed3xxAll Other Field Crops1xxHay and Fodder Crops* (14)# FarmsAcres% Alta.Corn for Silage2xxAlfalfa and Alfalfa Mixtures22944,5741.1All Other Tame Hay/Fodder Crops12324,0381.1Selected Vegetables Grown for Sale (15)# FarmsAcres% Alta.Sweet Corn1xx1xxxGreen or Wax Beans1xxCauliflower1xx1xxxBeets1xxBeets1xxDry Onions1xxDry Onions1xxLettuces1xx			_	
Dry Field Peas7017,0802.8Lentils000.0Total Dry Field Beans1xxDry White Beans000.0Chick Peas1xxOther Dry Beans000.0Canary Seed000.0Sugar Beets000.0Forage Seed for Seed3xxAll Other Field Crops1xxHay and Fodder Crops* (14)# FarmsAcres% Alta.Corn for Silage2xxAlfalfa and Alfalfa Mixtures22944,5741.1All Other Tame Hay/Fodder Crops12324,0381.1Selected Vegetables Grown for Sale (15)# FarmsAcres% Alta.Sweet Corn1xxxGreen Peas1xxxGreen or Wax Beans1xxxCauliflower1xxxBects1xxxBeets1xxxDry Onions1xxxDry Onions1xxxLettuces1xxxLettuces1xxx				
Lentils000.0Total Dry Field Beans1xxDry White Beans000.0Chick Peas1xxOther Dry Beans000.0Canary Seed000.0Sugar Beets000.0Triticale51,3512.0Forage Seed for Seed3xxAll Other Field Crops1xxHay and Fodder Crops* (14)# FarmsAcres% Alta.Corn for Silage2xxAlfalfa and Alfalfa Mixtures22944,5741.1All Other Tame Hay/Fodder Crops12324,0381.1Selected Vegetables Grown for Sale (15)# FarmsAcres% Alta.Sweet Corn1xxCucumbers1xxGreen Peas1xxCauliflower1xxCauliflower1xxRutabagas and Turnips1xxRadishes1xxDry Onions1xxLettuces1xx				
Total Dry Field Beans1xxDry White Beans000.0Chick Peas1xxOther Dry Beans000.0Canary Seed000.0Sugar Beets000.0Triticale51,3512.0Forage Seed for Seed3xxAll Other Field Crops1xxHay and Fodder Crops* (14)# FarmsAcres% Alta.Corn for Silage2xxAlfalfa and Alfalfa Mixtures22944,5741.1All Other Tame Hay/Fodder Crops12324,0381.1Selected Vegetables Grown for Sale (15)# FarmsAcres% Alta.Sweet Corn1xxCucumbers1xxGreen Peas1xxCauliflower1xxBroccoli1xxCarrots1xxRutabagas and Turnips1xxDry Onions1xxLettuces1xxSquash, Pumpkins and Zuchini1xx	-			
Dry White Beans000.0Chick Peas1xxOther Dry Beans000.0Canary Seed000.0Sugar Beets000.0Triticale51,3512.0Forage Seed for Seed3xxAll Other Field Crops1xxHay and Fodder Crops* (14)# FarmsAcres% Alta.Corn for Silage2xxAlfalfa and Alfalfa Mixtures22944,5741.1All Other Tame Hay/Fodder Crops12324,0381.1Selected Vegetables Grown for Sale (15)## FarmsAcres% Alta.Sweet Corn1xxCucumbers1xxGreen Peas1xxGreen Peas1xxCabbage1xxCarrots1xxRutabagas and Turnips1xxDry Onions1xxShallots, Green or Seed Onions1xxLettuces1xxSquash, Pumpkins and Zuchini1xx				
Chick Peas1xxOther Dry Beans000.0Canary Seed000.0Sugar Beets000.0Triticale51,3512.0Forage Seed for Seed3xxAll Other Field Crops1xxHay and Fodder Crops* (14)# FarmsAcres% Alta.Corn for Silage2xxAlfalfa and Alfalfa Mixtures22944,5741.1All Other Tame Hay/Fodder Crops12324,0381.1Selected Vegetables Grown for Sale (15)# FarmsAcres% Alta.Sweet Corn1xxCucumbers1xxGreen Peas1xxCabage1xxCauliflower1xxRutabagas and Turnips1xxRadishes1xxDry Onions1xxLettuces1xxSquash, Pumpkins and Zuchini1xx				
Other Dry Beans000.0Canary Seed000.0Sugar Beets000.0Triticale51,3512.0Forage Seed for Seed3xxAll Other Field Crops1xxHay and Fodder Crops* (14)# FarmsAcres% Alta.Corn for Silage2xxAlfalfa and Alfalfa Mixtures22944,5741.1All Other Tame Hay/Fodder Crops12324,0381.1Selected Vegetables Grown for Sale (15)# FarmsAcres% Alta.Sweet Corn1xxTomatoes1xxCucumbers1xxGreen Peas1xxCauliflower1xxNa Carrots1xxRutabagas and Turnips1xxDry Onions1xxLettuces1xxSquash, Pumpkins and Zuchini1xx				
Canary Seed000.0Sugar Beets000.0Triticale51,3512.0Forage Seed for Seed3xxAll Other Field Crops1xxHay and Fodder Crops* (14)# FarmsAcres% Alta.Corn for Silage2xxAlfalfa and Alfalfa Mixtures22944,5741.1All Other Tame Hay/Fodder Crops12324,0381.1Selected Vegetables Grown for Sale (15)# FarmsAcres% Alta.Sweet Corn1xxTomatoes1xxCucumbers1xxGreen Peas1xxCabbage1xxCarrots1xxRutabagas and Turnips1xxDry Onions1xxLettuces1xxSquash, Pumpkins and Zuchini1xx				
Sugar Beets000.0Triticale5 $1,351$ 2.0 Forage Seed for Seed3xxAll Other Field Crops1xxHay and Fodder Crops*(14)# FarmsAcres% Alta.Corn for Silage2xxAlfalfa and Alfalfa Mixtures229 $44,574$ 1.1All Other Tame Hay/Fodder Crops123 $24,038$ 1.1Selected Vegetables Grown for Sale (15)# FarmsAcres% Alta.Sweet Corn1xxTomatoes1xxCucumbers1xxGreen Peas1xxCabbage1xxCarrots1xxRutabagas and Turnips1xxNeets1xxDry Onions1xxLettuces1xxSquash, Pumpkins and Zuchini1xx				
Triticale51,3512.0Forage Seed for Seed3xxAll Other Field Crops1xxHay and Fodder Crops* (14)# FarmsAcres% Alta.Corn for Silage2xxAlfalfa and Alfalfa Mixtures22944,5741.1All Other Tame Hay/Fodder Crops12324,0381.1Selected Vegetables Grown for Sale (15)# FarmsAcres% Alta.Sweet Corn1xxTomatoes1xxGreen Peas1xxGreen or Wax Beans1xxCauliflower1xxBroccoli1xxBeets1xxRutabagas and Turnips1xxIt adishes1xxDry Onions1xxLettuces1xxSquash, Pumpkins and Zuchini1xx				
Forage Seed for Seed3xxAll Other Field Crops1xxHay and Fodder Crops* (14)# FarmsAcres% Alta.Corn for Silage2xxAlfalfa and Alfalfa Mixtures22944,5741.1All Other Tame Hay/Fodder Crops12324,0381.1Selected Vegetables Grown for Sale (15)# FarmsAcres% Alta.Sweet Corn1xxTomatoes1xxCucumbers1xxGreen Peas1xxCabbage1xxCauliflower1xx1xxxBeets1xxRutabagas and Turnips1xx1xxxDry Onions1xxLettuces1xxSquash, Pumpkins and Zuchini1xx				
All Other Field Crops1xxHay and Fodder Crops* (14)# FarmsAcres% Alta.Corn for Silage2xxAlfalfa and Alfalfa Mixtures22944,5741.1All Other Tame Hay/Fodder Crops12324,0381.1Selected Vegetables Grown for Sale (15)# FarmsAcres% Alta.Sweet Corn1xxTomatoes1xxCucumbers1xxGreen Peas1xxGreen or Wax Beans1xxCauliflower1xxBroccoli1xxCarrots1xxRutabagas and Turnips1xxDry Onions1xxLettuces1xxSquash, Pumpkins and Zuchini1xx				
Hay and Fodder Crops* (14)# FarmsAcres% Alta.Corn for Silage2xxAlfalfa and Alfalfa Mixtures22944,5741.1All Other Tame Hay/Fodder Crops12324,0381.1Selected Vegetables Grown for Sale (15)# FarmsAcres% Alta.Sweet Corn1xxTomatoes1xxCucumbers1xxGreen Peas1xxGreen or Wax Beans1xxCauliflower1xxBroccoli1xxCarrots1xxRutabagas and Turnips1xxDry Onions1xxShallots, Green or Seed Onions1xxLettuces1xxSquash, Pumpkins and Zuchini1xx				
Corn for Silage2xxAlfalfa and Alfalfa Mixtures22944,5741.1All Other Tame Hay/Fodder Crops12324,0381.1Selected Vegetables Grown for Sale (15)# FarmsAcres% Alta.Sweet Corn1xxTomatoes1xxCucumbers1xxGreen Peas1xxGreen or Wax Beans1xxCauliflower1xxBroccoli1xxCarrots1xxRutabagas and Turnips1xxDry Onions1xxShallots, Green or Seed Onions1xxLettuces1xxSquash, Pumpkins and Zuchini1xx	All Other Field Crops	I	Х	Х
Corn for Silage2xxAlfalfa and Alfalfa Mixtures22944,5741.1All Other Tame Hay/Fodder Crops12324,0381.1Selected Vegetables Grown for Sale (15)# FarmsAcres% Alta.Sweet Corn1xxTomatoes1xxCucumbers1xxGreen Peas1xxGreen or Wax Beans1xxCauliflower1xxBroccoli1xxCarrots1xxRutabagas and Turnips1xxDry Onions1xxShallots, Green or Seed Onions1xxLettuces1xxSquash, Pumpkins and Zuchini1xx	Hay and Fodder Crops* (14)	# Farms	Acres	% Δlta
Alfalfa and Alfalfa Mixtures22944,5741.1All Other Tame Hay/Fodder Crops12324,0381.1Selected Vegetables Grown for Sale (15)# FarmsAcres% Alta.Sweet Corn1xxTomatoes1xxCucumbers1xxGreen Peas1xxGreen or Wax Beans1xxCauliflower1xxBroccoli1xxCarrots1xxRutabagas and Turnips1xxDry Onions1xxShallots, Green or Seed Onions1xxLettuces1xxSquash, Pumpkins and Zuchini1xx				
All Other Tame Hay/Fodder Crops12324,0381.1Selected Vegetables Grown for Sale (15)# FarmsAcres% Alta.Sweet Corn1xxTomatoes1xxCucumbers1xxGreen Peas1xxGreen or Wax Beans1xxCauliflower1xxBroccoli1xxCarrots1xxRutabagas and Turnips1xxBeets1xxDry Onions1xxLettuces1xxSquash, Pumpkins and Zuchini1xx		-		
Selected Vegetables Grown for Sale (15)# FarmsAcres% Alta.Sweet Corn1xxTomatoes1xxCucumbers1xxGreen Peas1xxGreen or Wax Beans1xxCabbage1xxCauliflower1xxBroccoli1xxCarrots1xxBeets1xxBeets1xxDry Onions1xxShallots, Green or Seed Onions1xxLettuces1xxSquash, Pumpkins and Zuchini1xx				
# Farms Acres % Alta. Sweet Corn 1 x x Tomatoes 1 x x Cucumbers 1 x x Green Peas 1 x x Green or Wax Beans 1 x x Cabbage 1 x x Cauliflower 1 x x Broccoli 1 x x Carrots 1 x x Rutabagas and Turnips 1 x x Dry Onions 1 x x Dry Onions 1 x x Shallots, Green or Seed Onions 1 x x Lettuces 1 x x		120	21,000	
# Farms Acres % Alta. Sweet Corn 1 x x Tomatoes 1 x x Cucumbers 1 x x Green Peas 1 x x Green or Wax Beans 1 x x Cabbage 1 x x Cauliflower 1 x x Broccoli 1 x x Carrots 1 x x Rutabagas and Turnips 1 x x Dry Onions 1 x x Dry Onions 1 x x Shallots, Green or Seed Onions 1 x x Lettuces 1 x x	Selected Vegetables Grown for	Sale (15)		
Tomatoes 1 x x Cucumbers 1 x x Green Peas 1 x x Green or Wax Beans 1 x x Cabbage 1 x x Cauliflower 1 x x Broccoli 1 x x Carrots 1 x x Rutabagas and Turnips 1 x x Beets 1 x x Dry Onions 1 x x Shallots, Green or Seed Onions 1 x x Lettuces 1 x x		# Farms	Acres	% Alta.
Cucumbers1xxGreen Peas1xxGreen or Wax Beans1xxCabbage1xxCauliflower1xxBroccoli1xxCarrots1xxRutabagas and Turnips1xxBeets1xxDry Onions1xxShallots, Green or Seed Onions1xxLettuces1xxSquash, Pumpkins and Zuchini1xx	Sweet Corn	1	Х	Х
Green Peas 1 x x Green or Wax Beans 1 x x Cabbage 1 x x Cauliflower 1 x x Broccoli 1 x x Carrots 1 x x Rutabagas and Turnips 1 x x Beets 1 x x Radishes 1 x x Dry Onions 1 x x Shallots, Green or Seed Onions 1 x x Squash, Pumpkins and Zuchini 1 x x	Tomatoes	1	х	х
Green or Wax Beans 1 x x Cabbage 1 x x Cauliflower 1 x x Broccoli 1 x x Carrots 1 x x Rutabagas and Turnips 1 x x Beets 1 x x Radishes 1 x x Dry Onions 1 x x Shallots, Green or Seed Onions 1 x x Lettuces 1 x x	Cucumbers	1	х	х
Cabbage 1 x x Cauliflower 1 x x Broccoli 1 x x Carrots 1 x x Rutabagas and Turnips 1 x x Beets 1 x x Radishes 1 x x Dry Onions 1 x x Shallots, Green or Seed Onions 1 x x Lettuces 1 x x Squash, Pumpkins and Zuchini 1 x x	Green Peas	1	х	х
Cauliflower1xxBroccoli1xxCarrots1xxRutabagas and Turnips1xxBeets1xxBeets1xxDry Onions1xxShallots, Green or Seed Onions1xxLettuces1xxSquash, Pumpkins and Zuchini1xx	Green or Wax Beans	1	х	х
Broccoli1xxCarrots1xxRutabagas and Turnips1xxBeets1xxRadishes1xxDry Onions1xxShallots, Green or Seed Onions1xxLettuces1xxSquash, Pumpkins and Zuchini1xx	Cabbage	1	х	x
Carrots1xxRutabagas and Turnips1xxBeets1xxRadishes1xxDry Onions1xxShallots, Green or Seed Onions1xxLettuces1xxSquash, Pumpkins and Zuchini1xx	Cauliflower	1	х	х
Rutabagas and Turnips1xxBeets1xxRadishes1xxDry Onions1xxShallots, Green or Seed Onions1xxLettuces1xxSquash, Pumpkins and Zuchini1xx	Broccoli	1	х	x
Beets1xxRadishes1xxDry Onions1xxShallots, Green or Seed Onions1xxLettuces1xxSquash, Pumpkins and Zuchini1xx	Carrots	1	Х	Х
Radishes1xxDry Onions1xxShallots, Green or Seed Onions1xxLettuces1xxSquash, Pumpkins and Zuchini1xx	Rutabagas and Turnips		Х	Х
Dry Onions1xxShallots, Green or Seed Onions1xxLettuces1xxSquash, Pumpkins and Zuchini1xx		1	Х	Х
Shallots, Green or Seed Onions1xxLettuces1xxSquash, Pumpkins and Zuchini1xx			Х	Х
Lettuces1xxSquash, Pumpkins and Zuchini1xx		•	Х	Х
Squash, Pumpkins and Zuchini 1 x x			Х	Х
		1	Х	Х
Total Vegetables 4 26 0.2				
	I otal Vegetables	4	26	0.2

Fruits, Berries and Nuts			
Grown For Sale (16)	# Farms	Acres	% Alta.
Producing Area of Fruits/Berries/Nuts	2	X	<u>х х х х х х х х х х х х х х х х х х х </u>
Producing Area of Strawberries	1	X	X
Producing Area of Raspberries	1	X	X
Area of Nursery Products	2	Х	X
Area of Christmas Trees			
Grown For Sale (17)	0	0	0.0
	# Farms	Dollars	% Alta.
Sales of Forest Products	1	Х	Х
	<i></i>	а г .	
Greenhouse Products	# Farms	Sq. Feet	% Alta.
Total Area Under Protection	7	36,812	0.3
Area in Use on May 15, 2001	7	36,332	0.3
Flowers	6	Х	Х
Vegetables	4	Х	Х
Other Greenhouse Products	0	0	0.0
Marsharen Hannen			
Mushroom Houses	0	0	0.0
Total Growing Area	0	0	0.0
Land Management	# Farms	Acres	% Alta.
Total Number of Farms	# 1 anns 599	956.691	1.8
	3		
Use of Irrigation		465	0.0
Use of Commercial Fertilizer	372	381,551	2.3
Use of Herbicides (18)	372	378,794	2.3
Use of Insecticides (18)	40	15,673	1.8
Use of Fungicides (18)	28	27,725	2.1
Tillage Practices	# Farms	Acres	% Alta.
Area Prepared for Seeding	460	429,864	2.3
Incorporating Most Residue into Soil	192	101,821	1.5
Retaining Most Residue on Surface	204	189,897	2.9
No Tillage Prior to Seeding	140	138,146	2.7
No mager nor to seeding	140	130,140	2.1
Manure Application (19)	# Farms	Acres	% Alta.
Using a Solid Spreader	160	15,289	1.5
Using an Irrigation System	0	0	0.0
Using a Liquid Spreader (On Surface)	14	2,877	1.5
Using a Liquid Spreader (Injected)	4	1,030	2.5
		.,	
Forms of Weed Control Use on Summ	nerfallow Lar	nd	
	# Farms	Acres	% Alta.
Total Summerfallow Land	200	40,786	1.3
Chemical Only	32	4,799	0.7
Tillage Only	74	11,433	1.0
Tillage and Chemical Combination	107	24,554	2.1
Farms Reporting Soil Conservation P	ractices (20)	0/ -	
	# Earmo	% 0 Total Er	
Crop Dotation	# Farms	Total Fa	
Crop Rotation	390	65	
Permanent Grass Cover	269	44	
Winter Cover Crops	18		.0
Contour Cultivation	28	4	.7
Strip (ropping	4	1	11

Regional values do not include municipalities where confidentiality applies. x - Confidential.

"# Farms" refers to number of farms reporting "% Distr." refers to % of total

Source: Statistics Canada, 2001 Census of Agriculture

"% Alta." refers to the municipality as a % of Alberta

Strip-Cropping

Grassed Waterways

Windbreaks or Shelterbelts

Refer to Census definitions and notes for more information

6

71

117

1.0

11.9

19.5

Prepared by: Statistics and Data Development Unit, Alberta Agriculture, Food and Rural Development

Farms

Colonies

342

633

427

351

63

n/a

n/a

1,173

4,673

7,464

23,014

3,824

1,323

15,288

16,923

33

305

403

337

292

62

419

454

4

% Alta.

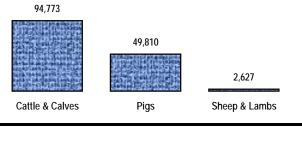
2001 Agriculture Profile - 4. Livestock, Poultry and Farm Machinery

Colonies of Bees (24)


Cattle and Calves (21)	# Farms	Head	% Alta.
Total Cows	358	38,425	1.8
Dairy Cows	11	2,059	2.4
Beef Cows	351	36,366	1.7
Heifers	263	14,813	1.3
Bulls	312	2,289	2.1
Steers	129	5,325	0.5
Calves	357	33,921	1.6
Total Cattle and Calves	394	94,773	1.4
Pigs (22)	# Farms	Head	% Alta.
Boars	8	101	1.1
Sows and Gilts for Breeding	11	5,194	2.6
Nursing and Weaner Pigs	9	21,029	3.1
Grower and Finishing Pigs	16	23,486	2.1
Total Pigs	19	49,810	2.5
Sheep and Lambs	# Farms	Head	% Alta.
Rams	19	49	0.7
Ewes	26	1,278	1.0
Lambs	20	1,300	0.8
Total Sheep and Lambs	26	2,627	0.9
Other Livestock (23)	# Farms	Head	% Alta.
Horses and Ponies	205	1,460	0.9
Goats	18	315	0.7
Rabbits	0	0	0.0
Mink	1	Х	Х
Fox	0	0	0.0
Bison (Buffalo)	10	701	0.9
Deer (Excluding Wild Deer)	0	0	0.0
Elk	3	120	0.4
Llamas and Alpacas	6	8	0.1
Wild Boars	0	0	0.0

Alberta	467	209,821	100.0
North East Region	3	45	0.0
Poultry Inventory	# Farms	Number	% Alta.
Total Hens and Chickens	34	11,854	0.1
Broilers, Roasters, Cornish	13	9,996	0.1
Pullets for Laying (under 19 wks.)	9	Х	Х
Laying Hens (19 wks and over)	27	Х	Х
Laying Hens (Hatchery Supply Flock) 0	0	0.0
Turkeys	8	1,696	0.2
Other Poultry	10	1,439	0.7
		I/!la muana a	% Alta.
Poultry Production	# Farms	Kilograms	70 Alla.
Poultry Production Broilers/Roasters/Cornish Production	า 7	25,445	0.0
5		5	
Broilers/Roasters/Cornish Production	า 7	25,445	0.0
Broilers/Roasters/Cornish Production	<u>1 7</u> 7	25,445 14,064	0.0
Broilers/Roasters/Cornish Production Turkey Production	n 7 7 # Farms	25,445 14,064 Number	0.0 0.1 % Alta.
Broilers/Roasters/Cornish Production Turkey Production	# Farms	25,445 14,064 Number 0	0.0 0.1 % Alta.
Broilers/Roasters/Cornish Production Turkey Production Chicks or Other Poultry Hatched	# Farms	25,445 14,064 Number 0	0.0 0.1 % Alta.
Broilers/Roasters/Cornish Production Turkey Production Chicks or Other Poultry Hatched	n 7 7 # Farms 0 nd Equipr	25,445 14,064 Number 0	0.0 0.1 % Alta. 0.0
Broilers/Roasters/Cornish Production Turkey Production Chicks or Other Poultry Hatched Market Value of Farm Machinery a	# Farms 0 nd Equipr # Farms	25,445 14,064 Number 0 nent (8) Number	0.0 0.1 % Alta. 0.0 \$ '000
Broilers/Roasters/Cornish Production Turkey Production Chicks or Other Poultry Hatched Market Value of Farm Machinery a Total Tractors	n 7 7 # Farms 0 nd Equipr # Farms 531	25,445 14,064 Number 0 nent (8) Number 1,868	0.0 0.1 % Alta. 0.0 \$ '000 44,854
Broilers/Roasters/Cornish Production Turkey Production Chicks or Other Poultry Hatched Market Value of Farm Machinery a Total Tractors Total Farm Trucks	n 7 Farms 0 nd Equipr # Farms 531 571	25,445 14,064 Number 0 nent (8) Number 1,868 1,894	0.0 0.1 % Alta. 0.0 \$ '000 44,854 22,147

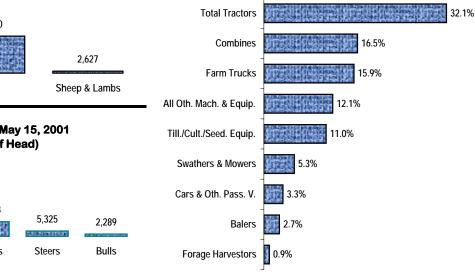
Livestock Inventory, May 15, 2001 (Number of Head)



Cattle Inventory, May 15, 2001 (Number of Head)



Per Cent Distribution of Total Market Value of Machinery and Equipment



Cars and Other Passenger Vehicles

Swathers and Mower Conditioners

Tillage/Cultivation/Seeding Equip.

Combines

Forage Harvestors

Irrigation Equipment

Balers

Other*

Regional values do not include municipalities where confidentiality applies. x - Confidential "# Farms" refers to number of farms reporting

* Other Machinery, Workshop and Office Equipment "% Alta." refers to the municipality as a % of Alberta n/a - not applicable Source: Statistics Canada, 2001 Census of Agriculture

Prepared by: Statistics and Data Development Unit, Alberta Agriculture, Food and Rural Development

Refer to Census definitions and notes for more information